





FORM

About Form

Founded in 1965, the main activity of Form Group companies is the Production, Sales & After Sales Services of Commercial and Residential air conditioners, in order to improve the quality of life. The Group is active in the sectors of hotels, hospitals, shopping malls, commercial buildings, schools, factories and homes. The Group consists of 4 companies.

FORM Endüstri Urunleri A.S. specializes in commercial and industrial air conditioning solutions. The products sold and serviced are either manufactured by the sister companies in the Group; fancoils, air handling units, water source heat pumps, rooftops, or imported from the exclusive representations from world known brands; Lennox, Clivet, Climate Master, Dunhambush, Montair. The main products are rooftops, chillers, fancoils, heat pump units, air handling units, cooling towers and other commercial air conditioning products. The company is one of the top commercial sales and service providers in the Turkish A/C market.

FORM Endüstri Tesisleri A.S. is the manufacturing company of the Group and maintains its activities in 14,000 m2 factory in Izmir. The company focus on two main field of activity. The first one is manufacturing and selling of natural smoke and heat extraction systems, evaporative coolers, natural daylight systems and air purifier devices mostly for the roofs of industrial buildings. Besides the second field of activity is manufacturing rooftops, air handling units, water source heat pumps and fancoils for the group companies which called Form Endüstri Ürünleri.

FORM MHI Klima Sistemleri A.S. is a Joint Venture company with Mitsubishi Heavy Industries. The



company provides sales and After Sales Services for commercial and Residential applications, with VRF and Split – Multi Split air conditioners. The company is one of the three biggest suppliers in the Turkish market for VRF equipment.

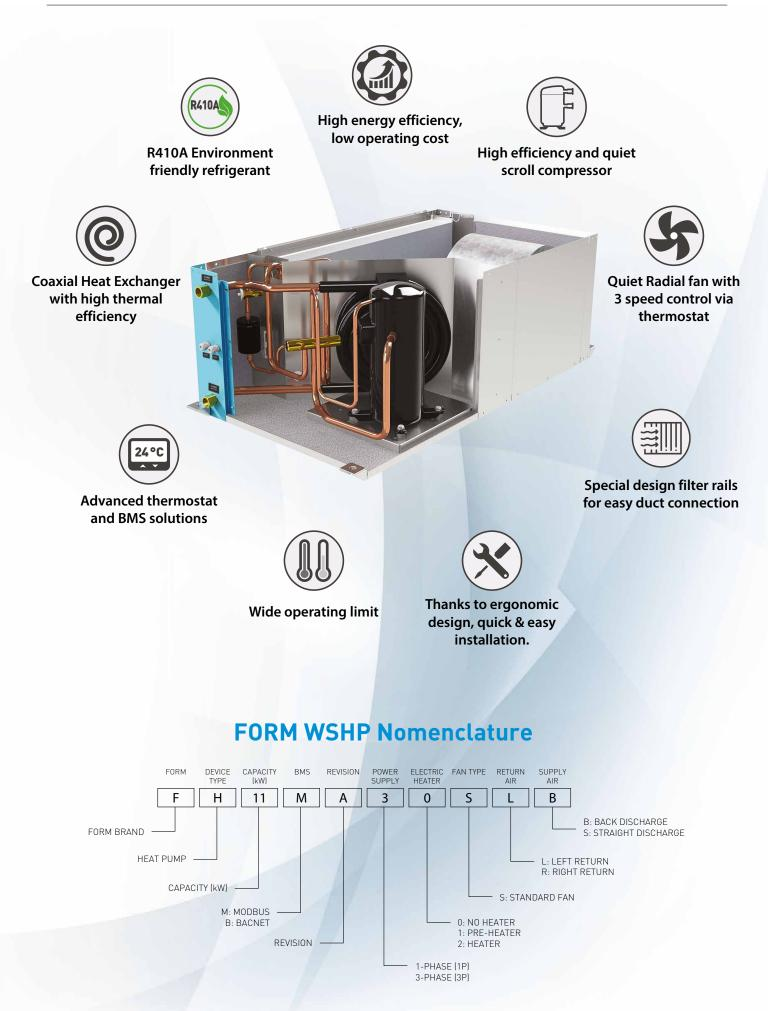
FORM Yonetim Destek A.S. is the management company that provides finance, accounting, logistics, IT, H&R and marketing services to the above three group companies, as they only comprise of manufacturing, sales and service personnel.

The head office of FORM Group is located in Istanbul, Maslak business district. There are regional offices in Ankara, Antalya, Izmir, Adana and Bursa for each sales company separately, with the factory in Izmir.

FORM Group is a founding member of ISKID Turkish HVAC Association and ISKAV Turkish HVAC Foundation. The group believes in professional organization and work ethics, by being a serious, reliable, technical and trustworthy provider, depending on the ethical values.







FORM

General Features

Cabinet and Insulation



Cabinet; Form FH Heat Pumps is made of corrosion-resistant galvanized sheet metal. The compressor and fan sections are separated by an insulated partition.

Multiple access points for the fan and compressor sections enable quick and easy service. **Insulation;** All inner surfaces are coated with FR reinforced XLPE insulation material with a thickness of 12 mm for thermal and acoustic insulation.

FH series units have CE approved design details.

Fan



FH Heat Pump has high efficiency, quiet running radial fans with 3-staged speed control. 3-staged speed control can be made via thermostat.

Filter and Filter Rails

Thanks to additional profile integrated on the filter rail, easy duct installation is provided. Therefore there's no need to uninstall the duct for cleaning. Profile integrated in the filter rail facilitates easy duct connection.

Refrigerant Circuit

FH series are designed using optimum combinations



of compressor, condenser and evaporator so as to provide maximum performance at different air and water conditions.

used.

Compressor; High efficiency and quiet scroll compressors are

Evaporator; Coils consisting of copper pipe and aluminum fins have high thermal efficiency thanks to their special fin forms. All coils are tested at 35-bar pressure.

4-way Valve; 4-way valve allows for the unit to run in heating or cooling mode.

Expansion Valve; All FH series are typically controlled by a thermal expansion valve (TXV). TXV adjusts the refrigerant flow rate depends on the capacity load.

Coaxial Heat Exchanger; On coaxial heat exchangers, water side is made of steel and gas side is made of copper material and exterior surface is coated with corrosion-resistant paint. It has high thermal efficiency due to cross flow direction. Thanks to low pressure drop on the water side and the minimum blocking risk, it can operate with high performance for many years.

Quiet Operation



Anti-vibration rubber mounts located under the compressor provide silent operation.

Stainless Drain Pan

With the electronically controlled overflow sensor on the stainless steel drain pan, it automatically shuts down the unit when the water reaches a critical level.

Hanger Brackets



Thanks to factory-assembled brackets, the unit can be easily assembled. The direction of brackets can be changed if required.

Bracket assembly kit; Horizantal units include rubber mounts and rings required for the installation.

Water Side Connections



The water inlet and outlet fittings of the unit are fixed to the casing by counter rings on the inside of the unit. Thus, hose kit can be easily connected without the need of using counter key.

Control Board



Electric Panel



It ensures proper and efficient operation of the unit. It was specially designed by FORM for its heat pumps and can ensure wide operating limits at water and air side.

The unit's electric panel is specially designed to be detached from the unit to provide easy service and maintenance.

FORM

Technical Specifications

Description	Unit	FH-03	FH-07	FH-09	FH-11	FH-15	FH-22				
Cooling Capacity (1)	kW	2.90	7.00	8.40	11.25	15.20	21.90				
Heating Capacity (2)		3.68	8.90	10.70	14.50	19.90	28.70				
Total Power input (Cooling)	kW	0.73	1.80	2.13	2.90	3.90	5.60 3.91 4.61				
EER (3)		3.97	3.89	3.94	3.88	3.90					
COP(3)		4.69	4.52	4.65	4.49	4.50					
Supply Airflow	m³/h	720	1,500	1,800	2,350	3,000	4,000				
External Static Pressure	Pa	100	100	100	100	100	150				
Water Flow Rate (source side)	l/s	0.17	0.42	0.50	0.68	0.90	1.31				
Water Pressure Drop	kPa	18	25	20	42	36	50				
Water Connection Diameter (ø)	inch	1/2"	1/2"	1/2"	3/4"	1"	1"				
Condensate connection	mm	25 mm									
Dimensions of Unit (WxLxH)	mm	560x945x387	560x1.070x490	590x1.095x490	660x1.330x516	760x1.330x520	760x1.380x570				
Weight	kg	61	84	93	135	143	165				
Refrigerant Gas		R410A									
Total Refrigerant Gas	kg	0.8	1.1	1.5	2	2.37	2.8				
Type of Exchanger (water)		Co-axial exchanger									
Type of Compressor			Rotary		Scroll						
Voltage/Power	V/Hz	22	0V/1Ph/50 Hz /Neu	tral	380-400V/3Ph/50 Hz/ Neutral						

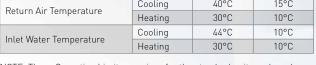
Operating Limits (Standard)		Max.	Min			
	Cooling	40°C	15°C			
Return Air Temperature	Heating	30°C	10°C			
	Cooling	44°C	10°C			
Inlet Water Temperature	Heating	30°C	10°C			

1. Cooling capacity is based upon 27°C DB, 19°C WB entering air temperature & 30/35°C water inlet-outlet temperatures.

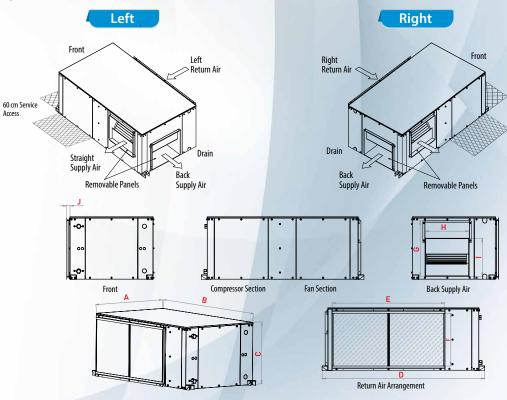
- 2. Heating Capacity is based on 20°C DB, entering air temperature & 20°C water inlet-outlet temperatures.
- 3. Fan power is included in total power input.

Form, reserves the right to modify the design & spects of the products due to R&D.

60 cm Service Access



NOTE: These Operating Limits are given for the standard units and can be expanded to the optional features of the units.



Dimensions

	DIMENSIONS						rn Air ection	Discharge Air Connection									Return Air Connection		Discharge Air Connection		
	MODEL	А	В	С	D	Е	F	G	н	I	J	MODEL	A	В	С	D	E	F	G	н	1
	FH-03	560	945	387	1,050	480	295	301	239	215	30	FH-11	660	1,330	516	1,435	930	420	405	315	270
	FH-07	560	1,070	490	1,175	605	398	393	239	269	30	FH-15	760	1,330	520	1,435	980	425	460	345	300
	FH-09	590	1,095	490	1,200	680	398	393	239	269	30	FH-22	760	1,380	570	1,485	1,030	480	510	405	350
NOTE: Dimensions in mm.																					



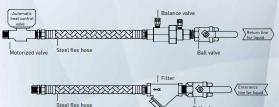
Standard Accessories

Control Board and Automation



- Communication with Modbus –BACnet MS/TP-Bacnet
- Easy access to supply/ return air, inlet/outlet water temperature & condenser gas temperature via service menu
- Weekly timing program
- 3-speed fan control
- 2-staged electric heater control
- Factory reset option
- Alarm code
- Monitoring and recording of recent faults

Hose Kit



Hose kits are provided as a set according to model/flow rate of heat pump (HK060, HK048, HK024 etc.)

- 2 pieces of flex hose
- 1 piece of Y strainer valve
- 1 piece of dynamic balance valve
- 2 pieces of ball valve
- 1 piece of motorized valve and test ports
- Optional: Bypass connection kit

Thermostat

- Cool/Heat/On/Off/Fan &Auto selection
- BMS Communication speed selection
- Supply / Return Air Temperature Data
- Condenser Inlet/Outlet Water Temperature Data
- Thermostat or return air setting
- Weekly Programming
- Monitoring and recording of recent faults
- Encoding / Locking
- Dimensions: 86x86x22,2 mm (WxHxD)

Cleanable Metal Filter

- Cleanable polyurethane material
- Galvanized profile
- Wire Grill Mesh Sheets

Optional Accessories

Central Control (Touch Screen)



- Multi central unit management with the touch screen
- Remote access capability via a single touch screen for up to 25 units

UV-C Sterilization Solutions



- With the addition of UV-C sterilization lights, all the bacteria and the viruses in the air flow are killed and the air supplied will be sterilized
- The UV-C light can be applied to existing units on the field or ordered with any new units ready installed
- The UV-C lights will be automatically shut off if the unit panel door is opened

Compressor Jacket

• Fireproof external coating and simple locking closures to ensure optimum connection



- Easily applicable solution
- Reduction in noise level by 6-10 dB (A)

Economizer for 100% Fresh Air

- Communication with WSHP Control Board
- Outdoor electric heater operation mode
- Thermostat Control



IMIGIAI



Water Source Heat Pump Advantages

Advantages For Investors

- Pre-Investment; cooling tower+boiler+ 2 water pipes without insulation
- The initial invesment cost is minimal compared to alternatives to provide independent heating and cooling at the same time
- Wshp Units can be buy from the customers
- Easy insallation and save the time
- Heat Recovery between the units
- Unique system
- Top referances in World
- Maximum efficiency and suitable for BMS systems

Advantages For Application and Design

- Smaller capacity for cooling tower and boiler.
- Save spaces / no outside units
- With 2 pipes basic water line = 4 pipes comfort
- Doesn't include copper pipe and insulation problem
- The electric bill can be meausered separately for each user

Advantages For User and Operating

- Individual Control /Same time heating or cooling with 2 pipes system
- Each user will pay the energy consumption as expentidure
- Minumum dependence on outside air
- Capacity increase and reduce
- Low power consumption =minumum operating cost

Main Applications

- Shopping Centers & Mall
- Office Buildings
- Educational Facilities
- Retail Outlets & Dry Goods
- Hotel / Motel
- Restaurants
- Health Care / Assisted Living
- Government Buildings
- Homes

Some of our FORM WSHP References



Istinye Park Mall İstanbul



Camsan Park Mall Istanbul

Atakule Mall

Vadistanbul Mall

Istanbul

Akasya Mall

Istanbul

Ankara



Korupark Mall Bursa



NO KOIWAR

Hilltown Mall Izmir

Midtown Mall

Bodrum



Kucukyali Hilltown Mall Istanbul



Panora Mall Ankara

Batman Park Mall

Batman

Enntepe Mall

Konya



Vega Mall Istanbul



Cadde 54 Mall Sakarya





Park Karaman Mall Karaman



Bingol Park Mall Bingol





WSHP-202208







Piazza Mall Istanbul-Samsun-S.Urfa Adana



Watergarden Mall

Istanbul

Adana Park Mall

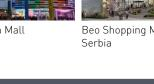




Meydan Mall

Istanbul

Markantalya Mall Antalya





Eski Büyükdere Cad. Sümer Sokak No:1B Ayazağa Ticaret Merkezi Kat:16 Maslak 34398 İstanbul T: 0212 286 18 38 E: merkeziklima@formgroup.com www.formmerkeziklima.com





WestPark Mall Izmir





Tekira Mall Tekirdag





Trump Tower Istanbul

ovar mo